

# Easy Install Whole-Home Air Cleaner

Model 1610/1620 | Specification Sheet

# FEATURES

- + Ships with MERV 11 filter
- + Can be upgraded to MERV 13 filter with simple media change
- + Easily converts to right or left side by reversing door and back plate
- + Includes metal tabs for securing the air cleaner frame to the furnace or air handler
- + Simple annual media replacement
- + Made of corrosion-resistant heavy gauge pre-painted steel
- + Proprietary door design and Self-Seal™ media virtually eliminates air bypass for optimal performance
- + 5-year warranty on cabinet from date of installation

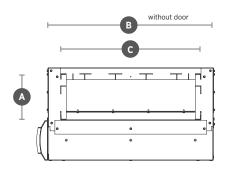


# BENEFITS

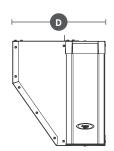
- + Reduced installation time no need for field-formed transitions requires little or no cold air return repositioning
- + Protects HVAC equipment from dust buildup
- + Assured equipment performance
- + Superior performance over one inch panel filters and four inch cartridge filters

# **PRODUCT SPECIFICATIONS**

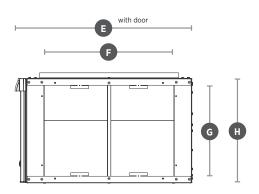
## Inlet Return Duct Connection (Top View)



### **Front**



### **Outlet Side Furnace Connection**



Dim.	Description	Model 1610	Model 1620
A	Inlet Opening Height	8 <sup>3</sup> / <sub>32</sub> " to 10 <sup>3</sup> / <sub>32</sub> " (206-257mm)	8 <sup>3</sup> / <sub>32</sub> " to 10 <sup>3</sup> / <sub>32</sub> " (206-257mm)
В	Outer Housing Depth without Door	28¾6" (716mm)	25¾" (645mm)
С	Inlet Opening Width	24 <sup>3</sup> / <sub>32</sub> " (612mm)	24 <sup>3</sup> / <sub>32</sub> " (612mm)
D	Unit Width	15 <sup>1</sup> / <sub>16</sub> " (399mm)	15 <sup>1</sup> / <sub>16</sub> " (399mm)
E	Outer Housing Depth with Door & Clips	30 <sup>3</sup> / <sub>32</sub> " (765mm)	27¾" (695mm)
F	Outlet Opening Width	22" (559mm)	195/16" (490.5mm)
G	Outlet Opening Height	15½" (394mm)	19¾" (502mm)
н	Unit Height at Back	17 <sup>13</sup> /16" (452mm)	221/8" (562mm)

REPLACEMENT MEDIA				
Model 1610	Aprilaire Part No. 410 Aprilaire Part No. 413	MERV 11 MERV 13		
Model 1620	Aprilaire Part No. 210 Aprilaire Part No. 213	MERV 11 MERV 13		

	Nominal Size (In Inches)	Shipping Weight
Model 1610	16 x 25	22 lbs.
Model 1620	20 x 25	31 lbs.

	MERV 11				MERV 13				
	Replacement Media	Resistance @ Airflow Volume (inches w.c. @CFM)	Shipping Weight (full carton)	Filtering Media Area		Replacement Media	Resistance @ Airflow Volume (inches w.c. @CFM)	Shipping Weight (full carton)	Filtering Media Area
Ships With	Model 410	.05"@600 .15"@1400 .07"@800 .19"@1600 .09"@1000 .22"@1800 .12"@1200 .27"@2000	22 lbs.	24.5 sq. ft.	Also Uses	Model 413	.07"@600 .22"@1400 .10"@800 .26"@1600 .14"@1000 .31"@1800 .17"@1200 .37"@2000	22 lbs.	24.5 sq. ft.
	Model 210	.04"@600 .13"@1400 .06"@800 .16"@1600 .08"@1000 .19"@1800 .11"@1200 .22"@2000	25 lbs.	28 sq. ft.		Model 213	.06"@600 .19"@1400 .09"@800 .23"@1600 .12"@1000 .27"@1800 .15"@1200 .31"@2000	25 lbs.	28 sq. ft.

REMOVAL EFFICIENCY (Based on Particle Size)					
	0.3-1.0 Microns	1.0-3.0 Microns	3.0-10 Microns		
MERV 11	37%	67%	92%		
MERV 13	63%	88%	93%		