
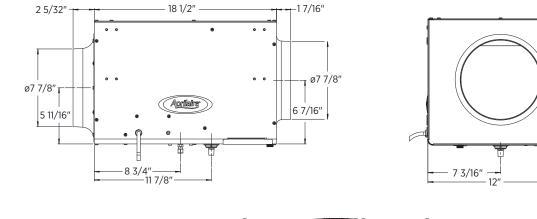
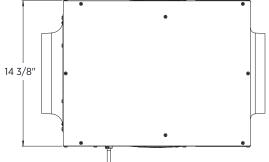


## Self-Contained Evaporative Humidifier

MODEL 300 | SUBMITTAL SHEET







Capacity:	13 gpd in homes up to 3,500 sq ft with tight construction*	Electric Characteristics: • Solenoid Valve: • Control Voltage:	24VAC 24VAC
Water Feed Rate(gph):	6	Primary Voltage:	120VAC/1 phase/60HZ
Required Water Temperature:	120°F to 140°F	Cabinet Construction:	20 Gauge, Galvannealed Cold Rolled Steel
Minimum Supply Air Temperature:	65°F	Cabinet Finish Color:	Gray
Ambient Temperature Operating Range:	65°F - 120°F	Shipping Weight:	38.25 lbs.

\*Based on AHRI Guideline F Humidifier Sizing. Can satisfy a 2,000 sq ft home with average construction.

The submittal is intended to show general, overall product dimensions and provide guidance for installation clearance. Drawings are not to scale. Ensure submittals are current. Research Products reserves the rights to make product change without notifications or obligations.

P.O. Box 1467 Madison, WI 53701-1467 800.334.6011 F: 608.257.4357







12 1/2"